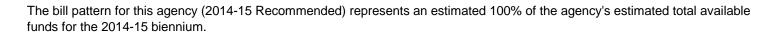
### Texas Ethics Commission Summary of Recommendations - House

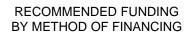
Page: I-41

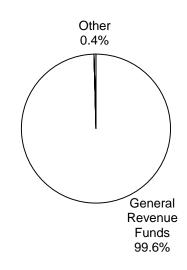
David Reisman, Executive Director

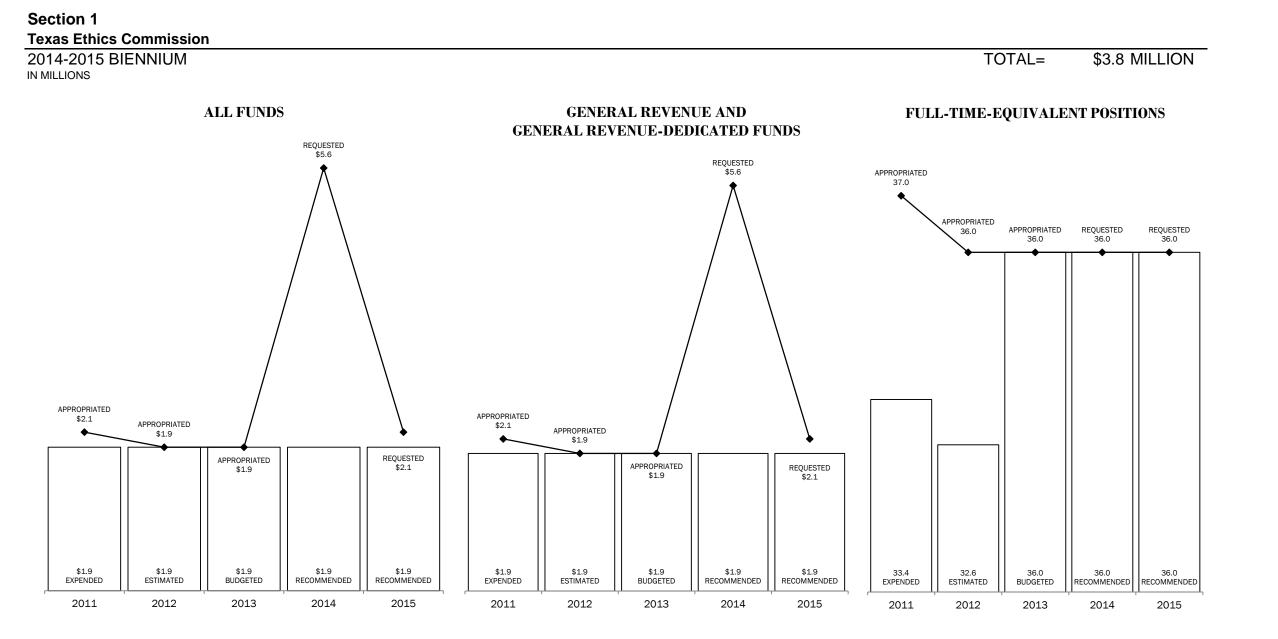
Emily Morganti, L	BB Analyst
-------------------	------------

Method of Financing	2012-13 Base	2014-15 Recommended	Biennial Change	% Change
General Revenue Funds	\$3,852,544	\$3,852,544	\$0	0.0%
GR Dedicated Funds	\$0	\$0	\$0	0.0%
Total GR-Related Funds	\$3,852,544	\$3,852,544	\$ <i>0</i>	0.0%
Federal Funds	\$0	\$0	\$0	0.0%
Other	\$19,190	\$16,380	(\$2,810)	(14.6%)
All Funds	\$3,871,734	\$3,868,924	(\$2,810)	(0.1%)
	FY 2013	FY 2015	Biennial	%
	Budgeted	Recommended	Change	Change
FTEs	36.0	36.0	0.0	0.0%









#### Texas Ethics Commission Summary of Recommendations - House, By Method of Finance -- ALL FUNDS

	2012-13	2014-15	Biennial	%	
Strategy/Goal	Base	Recommended	Change	Change	Comments
					Recommendations reflect a decrease in Appropriated Receipts for copies related to public requests for information due to the increased use of databases on the agency's website.
DISCLOSURE FILING A.1.1	\$771,384	\$768,574	(\$2,810)	(0.4%)	
ENFORCEMENT A.1.2	\$853,226	\$853,226	\$0	0.0%	
LEGAL GUIDANCE AND OPINIONS A.1.3	\$799,796	\$799,796	\$0	0.0%	
Total, Goal A, ADMINISTER ETHICS LAWS	\$2,424,406	\$2,421,596	(\$2,810)	(0.1%)	
<b>CENTRAL ADMINISTRATION B.1.1</b>	\$659,634	\$659,634	\$0	0.0%	
INFORMATION RESOURCES B.1.2	\$787,694	\$787,694	\$0	0.0%	
Total, Goal B, INDIRECT ADMINISTRATION	\$1,447,328	\$1,447,328	\$0	0.0%	
Grand Total, All Strategies	\$3,871,734	\$3,868,924	(\$2,810)	(0.1%)	

### Texas Ethics Commission Selected Fiscal and Policy Issues

1. **Sunset Report.** Statute provides that the agency be reviewed but not abolished by the Sunset Commission. The staff report was released in March 2012 and the Commission's decisions were finalized in June 2012.

Sunset staff recommended requiring all candidates, elected officeholders, and political committees to pay an annual filing fee of \$50. Assuming the number of filers remain constant, Sunset staff estimates \$200,000 per fiscal year in additional revenue would be generated from this fee. Additionally, Sunset staff recommended including a contingency rider in the agency's bill pattern to provide additional General Revenue to support the agency's functions and to offset the cost of a new electronic filing system. The Sunset Commission did not adopt this recommendation.

## Texas Ethics Commission FTE Highlights

Full-Time-Equivalent Positions	Expended 2011	Estimated 2012	Budgeted 2013	Recommended 2014	Recommended 2015
Сар	37.0	36.0	36.0	36.0	36.0
Actual/Budgeted	33.4	32.6	36.0	NA	NA
Schedule of Exempt Positions (Cap)					
Executive Director, Group 4	\$115,000	\$115,000	\$115,000	\$115,000	\$115,000
General Counsel	\$105,000	\$105,000	\$105,000	\$105,000	\$105,000

The agency is requesting an increase in authority and funding for the Executive Director's exempt position totaling \$11,500 per year and an increase in funding and authority for the General Counsel's exempt position totaling \$10,500 per year.

State Auditor's Office Report 12-708, *Executive Compensation at State Agencies*, indicates a market average of \$142,114 for the Executive Director position. No changes to the current Group 4 classification were recommended.

## Texas Ethics Commission Performance Measure Highlights

		Expended 2011	Estimated 2012	Budgeted 2013	Recommended 2014	Recommended 2015
•	Number of Sworn Complaints Processed	373	326	350	350	350
	Measures the number of sworn complaints the agency complaints from fiscal year 2011 to fiscal year 2012 re-					

Texas Ethics Commission (TEC) Performance Review and Policy Report Highlights

	Report	Savings/	Gain/	Fund	Included	
Reports & Recommendations	Page	(Cost)	(Loss)	Туре	in Introduced Bill	Action Required During Session

NO RELATED RECOMMENDATIONS

#### Texas Ethics Commission Rider Highlights

3. (delete) Contingent Revenue. Delete rider for a one time increase in revenue related to lobby registration fees over the Biennial Revenue Estimate.

# **Texas Ethics Commission**

## Items not Included in Recommendations - House

	2014-15 Biennial Total			
		GR & GR- Dedicated		All Funds
1. Electronic Filing Software System	\$	3,500,000	\$	3,500,000
2. Funding for pay raises to retain professional staff.	\$	120,000	\$	120,000
3. Authority and funding related to exempt positions:				
a. Executive Director - Change salary cap from \$115,000 to \$126,500 (increase of \$11,500 per year).	\$	23,000	\$	23,000
The SAO report, <i>Executive Compensation at State Agencies</i> (Report No. 12-708, August 2012), indicates a market average of \$142,114 for the Executive Director position. No changes to the current Group 4 classification were recommended.	n			
b. General Counsel - Change salary cap from \$105,000 to \$115,500 (increase of \$10,500 per year).	\$	21,000	\$	21,000
4. Training symposiums for the general public and state and local filers.	\$	100,000	\$	100,000
Total, Items Not Included in the Recommendations	\$	3,764,000	\$	3,764,000